
How to manage my studies at ELTE BTK without going crazy?


BA & MA students

Department of International Affairs



Contents


- Introducing the Faculty website
- Academic Regulations
- How can I manage the course registration period?
- Those frustrating deadlines...
- What do the study related committees do at the Faculty?
- Why, when and what should I pay fees for?
- What is a specialisation, what is a specialisation track? Why and when do I need them?
- Graduation issues
- I have a problem, whom should I contact?



Faculty website


https://www.btk.elte.hu/en/

Lots of up-to-date information concerning student life, university life, and studies.



Academic Regulations


https://www.elte.hu/en/regulations



Course registration period

- Starts: middle/end of previous exam period
- 1. Activate your semester! (in Neptun)
- 2. Pre-course registration
- 3. Ranking period
- 4. First-come, first-served period
- 5. Late course registration period






Course registration period

• Check dates!

https://qter.elte.hu/Statikus.aspx/Idorend


https://btk.elte.hu/academic-calendar



Pre-course registration period

• Until the beginning of next semester

- Time to plan!
- 1. Check the <u>curriculum</u>.
- 2. Plan which courses you want to take.
- 3. Register in Neptun.



Prerequisites

- Check your curriculum for the prerequisites!
- Check if the prerequisite has been completed.

B) General Module for Modern Language Majors: 6 credits


FLN11- 101E	Introduction to linguistics	1	lect	obl	28	3	
ANG-101E	Introduction to literature	1	lect	obl	28	3	
				Total	56	6	

II. Core Studies: 156 credits

A) Foundation Studies within Core Studies:56 credits

1) Obligatory for both the English and the American specialisations: 56 credits

	General Language Mo	odule	: 14 c	redit	S		
ANG-102E	Language practice 1	1	sem	obl	56	4	
ANG-106E	Language practice 2	2	sem	obl	56	4	ANG-102E
ANG11- 104E	Academic skills 1	1	sem	obl	28	3	
ANG11- 108E	Academic skills 2	2	sem	obl	28	3	ANG11-104E
	Introductory Module in English and	Ame	rican S	Studie	es: 13 a	redits	
ANG-112E	Introduction to literature	1	sem	obl	28	3	
AME-121E	The British and American political systems	1	lect	obl	28	3	
ANG11- 132E	Introduction to linguistics	1	sem	obl	28	3	
ANG-141E	Foundations of phonology	2	lect	obl	14	2	
ANG-151E	Foundations of syntax	2	lect	obl	14	2	
Writing skills,	typography: 5 credits						
ANG11- 181E	Professional writing	1	lect	obl	28	3	
ANG11- 183E	Typography	2	lect	obl	14	2	
Proficiency Ex	comination 3 credits		·				·



Prerequisites

 <u>Strong prerequisite:</u> has to be completed previously.

 <u>Weak prerequisite:</u> course can be completed together with the prerequisite.


II. Core Studies: 156 credits

A) Foundation Studies within Core Studies:56 credits


1) Obligatory for both the English and the American specialisations: 56 credits

	General Language Mo	odule	: 14 c	redit	S		
ANG-102E	Language practice 1	1	sem	obl	56	4	
ANG-106E	Language practice 2	2	sem	obl	56	4	ANG-102E
ANG11- 104E	Academic skills 1	1	sem	11	20	3	
ANG11- 1081/	A see Line SKIIIS 2	2	sem	obl	28	3	ANG11-104H
	Introductory Module in English and	Ame	rican .	Studio	es: 13 c	redits	
ANG-112E	Introduction to literature	1	sem	obl	28	3	
AME-121E	The British and American political systems	1	lect	obl	28	3	
ANG11- 132E	Introduction to linguistics	1	sem	obl	28	3	
ANG-141E	Foundations of phonology	2	lect	obl	14	2	
ANG-151E	Foundations of syntax	2	lect	obl	14	2	
Writing skills	, typography: 5 credits						•
ANG11- 181E	Professional writing	1	lect	obl	28	3	
ANG11- 183E	Typography	2	lect	obl	14	2	
Proficiency Ex	camination: 3 credits	•					
	2						

				_	_	_	
ANG11- 001E	Proficiency examination*	2	exa m	obl	0	3	(ANG-106E), (ANG11- 108E)
	English/American Literat	ure-Cultur	re Ma	odule	: 15 cr	edits	
ANG17- 211E	Medieval and Renaissance Engl literature	ish <mark>2/3</mark> /4	<mark>K</mark>	k	<mark>14</mark>	2	(ANG-101E)




- During the registration week at the beginning of the semester.
- Academic Regulations: Section 60
- Points are given according to various criteria.
- Students with higher points can stay at the courses.
- Neptun drops students with less points above the head count (limit) of the course.




- Check Neptun during the ranking period.
- Neptun shows your points at each class.
- You can make a new plan if you are dropped out.






- Plan B options if you are dropped out:
- 1. Miss the course, and take it next semester. (if it is an elective)
- 2. Check Neptun during the 'First-come-first-serve' period, some places may become available.
- 3. Ask your professor for a written permission (email is OK) to join the course. Show the permission to your coordinator, and she /he will add you to the course.



• Prerequisite check in Neptun at the end of ranking:

You are dropped from the course if the strong prerequisite is not fulfilled.






First-come, first-served period

- Mostly the second week of the semester, tuition starts.
- Everybody can register for the remaining free places of the courses.
- Courses can be dropped too.
- Time to change your mind if you do not like/want the course.




Late course registration period

- The week after the course registration period.
- Registration, dropping in special cases, change
- Fill in the Late registration form in Neptun (Administration/Requests)
- Fee for the late registration: 3000 HUF/course (paid via Neptun)



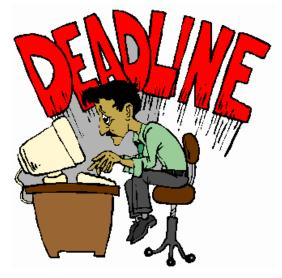
After the Late course registration period


NO registration/dropping/change after the Late course registration period!



What is a deadline?

 Last day, date until you can do something. You can do it earlier either, before the deadline, but not later.






Academic calendar, useful information


Always check the calendar (Faculty website):

<u>https://btk.elte.hu/academic-</u> <u>calendar</u>



Educational Committee


- <u>Chairperson</u>: Vice-Dean for Educational Affairs
- <u>Members</u>: Teachers and students from the Students' Union of the Faculty
- 2-3 meetings/semester (beginning and end of semester)
- Decision on students' study issues.



Educational Committee


For what issues do I need to hand in a request to the <u>committee?</u>

- Weakening of prerequisites.
- 4th or more course registration of one subject.
- 4th or more exam registration of a subject.
- 3rd or more consecutive passive semesters.
- Late request for a passive semester (only with a doctor's certificate).



Credit Transfer Committee


- One meeting/semester (at the beginning of the semester).
- <u>Chairperson & members</u>: teachers and students from the Students' Union of the Faculty



Credit Transfer Committee

For what issues do I need to hand in a request to the <u>committee?</u>

• If you have some completed courses from other programmes/specialisations, and you would like to have their credits accepted within your current programme.




Fees & finances

- Tuition fee
- Fee of sport courses
- Dormitory
- Late semester/course registration
- 3rd or more course, exam registration
- Other fees

https://btk.elte.hu/fees-and-finances






• Check your curriculum!

<u>BA:</u>

- Specialisation: 50 credits
- Track/differentiated studies: 50 credits

OR


Minor (50 credits)



• Check your curriculum!

<u>MA:</u>


• Specialisation in the case of some programmes (credit number is not the same)



• When to choose?

<u>BA:</u>


- Specialisation: after your 1st semester
- Differentiated studies (track): before the 3rd semester (in Neptun)



• When to choose?


<u>MA:</u>

- Specialisation: 2nd semester
- From this year: before starting the studies



Graduation


- 1. Complete the required number of credits with the necessary courses Check the curriculum!
- 2. Check the credits before your last semester in Neptun.
- 3. Hand in your Thesis title registration one semester before you hand in the Thesis.
- 4. Apply for the Final Examination in the semester you will graduate.
- 5. Write your Thesis, and hand it in.
- 6. Get your pre-degree certificate (absolutorium) in Neptun.
- 7. Pass your Final Exam and Thesis defence.



Graduation

- <u>Thesis writing seminar</u> can be completed if you make progress with the Thesis, but do not hand it in the same semester!
- If you complete all necessary credits, you can get the predegree certificate = no student status after that
- No tuition fee has to be paid
- No Stipendium scholarship either






Graduation



- After achieving the pre-degree cert., you have 5 years to hand in the Thesis and pass the Final Examination.
- You have the Final Examination after handing in the Thesis and having a positive grade for the Thesis.
- <u>Immigration Office</u>: university gives you a certificate explaining the situation and suggests an expiry date of your residence permit



Whom should I turn to?

- Dept. of International Affairs: your coordinator
- Your student mentor (ESN)
- Studies: study coordinator at the Office of Educational Affairs
- Dormitory issues: dormitory coordinator
- Financial issues: DIA
- Financial issues in Neptun: Quaestura Office
- Neptun password: Quaestura Office
- TAJ card, Student card: Quaestura Office

Question time

